



LUXURY TENTED VILLAS

designers | manufacturers | consultants





ABOUT US	1
TENTED APPLICATIONS	
Resorts	2
Restaurants & Bars	3
Event Venues	4
Spas	5
Villas & Additions	6
TENT MODELS	7
ADD-ONS	
Roof Variations	8
Bathrooms	9
Canopy Extensions	10
Doors & Walls	11
Furniture & Decor	12
ENGINEERING & PERFORMANCE	13
PRESS	14

FAQ

15



WE ARE DESIGNERS AND MANUFACTURERS OF LUXURY TENTED VILLAS

OUR TENTS

Semi-permanent, and heavy-duty, our Tents have a dense metal framework and building-inspired foundation. With sizes from 9 to 150 m2, all are available with insulation, platforms, doors, and a choice of roof designs.



Our Tents become Resorts, Spas, Residences, Vacation Homes, Restaurants, Hotel-Receptions, Swimming Pool areas, Event-Venues, and Luxe Gazebos. We have more than 160 Tents in 24 countries. We enable:

LIVING WITHOUT WALLS



20 years+, if maintained well. Our Fabrics are resistant to water, mildew and UV exposure: 'self-cleaning', as per European standards. Our Frames are galvanised and marine-coated, designed to last 25 years or more.



From Boutique to 5 Star, in both remote and well-known locations worldwide

2



The Beige, Cambodia



Elegant dining & entertaining solutions for both small and large groups











Weddings, trainings, tastings, meetings, visitors centres and private gatherings





SPA & WELLNESS

The simplest way to add spa services to any location





Easily increase the capabilities of an existing hotel, garden or rooftop; Build a home close to nature





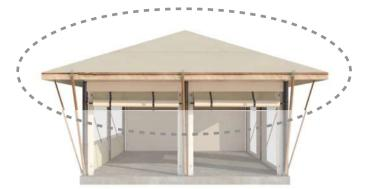








BATHROOMS Extensions Doors & Walls Furniture & Decor



Base model of Tent includes a Single Roof. Add-ons include:

AC ROOF

Retain the cool air in, vent the heat out. Ideal if you shut the wall panels during the day and run the AC. Extra insulation is given.

$\mathcal 2$ double insulation

Ideal for seasonal climates; Combine with hybrid elements like sliding glass doors and solid wood walls to create a comfy all-weather tent.

3 DOUBLE ROOF

Higher ceiling height and extra ventilation which cools the interiors naturally; Inspired by traditional Balinese design. Eye-catching and efficient.









BATHROOMS

CANOPY EXTENSIONS

DOORS & WALLS

FURNITURE & DECOR

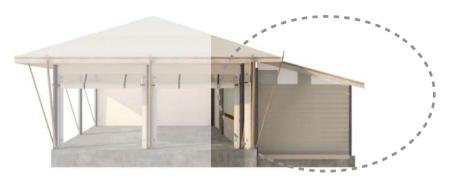


Image showing semi-outdoor bathroom view. A bathroom can be added in 3 ways:

SEMI-OUTDOOR

An ensuite is added quickly and easily. Standard sizes are 6.25sqm (67sqf) & 12.5sqm (134sqf)

$\mathcal 2$ indoor full-bath

Larger tents can accommodate wholly covered bathrooms. Wall-panels can remain closed in bad weather, or can open to a private courtyard.

3 CLIENT-MANAGED

Add your own custom-designed extension with concrete, rock, or wooden walls, and connect it to the tent.





BATHROOMS

CANOPY EXTENSIONS

DOORS & WALLS

FURNITURE & DECOR



Each base model of Tent comes with roof eaves. Add-ons include:

SWING WITH CANOPY

Fully covered canopy and option for roll-down walls. Most popular & photogenic.

$\mathcal{Q}_{\text{decorative canopy}}$

Add extra sun-shading and a soft aesthetic. Remove in extreme weather.

\mathcal{S} tension roof

Extra 3.8sqm (40sqf) of covered outdoor sitting area. Perfect for a day-bed or breakfast nook.









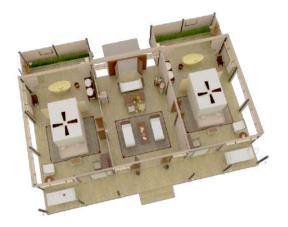


BATHROOMS

CANOPY EXTENSIONS

DOORS & WALLS

FURNITURE & DECOR



EXPERIENCE KITS

Packaged sets with everything your guests require for a particular experience.

2 TECH-COMPATIBLE

Built to fit Power-points, AC, Minibar, WiFi, Home-Entertainment systems,

HARMONIOUS DESIGN

Thoughtfully designed buildings, decor, and furniture, to become one harmonious package.















INSTALLATION TIME

2 days

Foundation in place + 6 Local Installers + Escape Nomade Project Manager

Step-by-step instruction video provided for self-setup

PRODUCTION TIME

2-4 months

Post payment of deposit Shipping time is additional

LIFESPAN

20+ years: total estimated lifespan, provided the tent is maintained well

25+ years: estimated lifespan, frame

5 years: limited warranty, wall panels

THREAD

UV; Resistant to: Chemicals, Extreme Weather, Acid-Rain, Saltwater

FRAME

PREMIUM FRAME

Galvanized Steel Poles- Outside diameter range 3.2 mm to 8.9 mm, with wall thickness range 2 mm to 3.6 mm.

Wind Resistance upto 170 KmH.

LIGHT FRAME

Galvanized Steel Poles- Outside diameter range 2.9 mm to 6 mm, with wall thickness range 2 mm to 2.8 mm.

Wind Resistance upto 90 KmH.

ZIPPERS

YKK Japan

POLE COVERS: BAMBOO

Bamboo thickness 1 cm, with 6 weeks of treatment.

ROOF- 4 LAYERS

EXTERIOR LAYER

Color Fastness UV: Class 8 ISO 105 B02 Standard.

Warranty: 10 years limited, provided by the manufacturer

Finish: Waterproof and UV-resistant acrylic coating exposed side. Self-cleaning, water-resistant throughout.

2ND LAYER- TARPAULIN

PVC Tarpaulin- 410 Gram/m2 weight

3RD LAYER- INSULATION

Aluminium Bubblewrap- 4mm thickness, high corrosion resistance.

Emissivity (ASTM C - 1371): 0.03

Reflectivity (ASTM C - 1371): 0.96

Evaluation of Fungi and Bacteria Growth: ASTM D-882, ASTM 1938

INNERMOST LAYER- CEILING FABRIC

Polyester Taslan, Off White: 110 gram/m2 weight

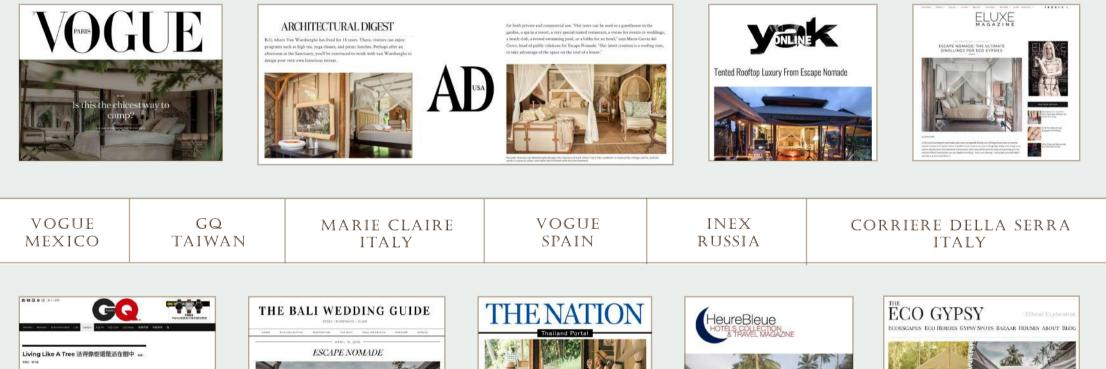



VOGUE, PARIS

ARCHITECTURAL DIGEST, USA

YAK, BALI

ELUXE MAGAZINE, UK





Escape Nomade 打造自己的游牧生活

大部分人認知的根據就是那種形狀圖圖又可以密不通識的樣子,然而歐洲與非洲移民時期 就是Safari所行转流行的是那種四面通承又變以天後的款式,變然更具寫識風情,也更能接 耀大的然。





Tea in the gardens

en meneral 2017/09 winner Anantara Riverside Bangkok Resort takes afternoon tea rituals to another space and time with the introduction of Bangkok's very first designer tented Tea Salon by Escape Normade, welcoming guests to experience a guintessential afternoon to a in the contemporary colonal activity of the resort's lund guidom.





ESCAPE NOMADE, BALI

ECOGYPSY

LOVELY PEPA

PAPER CITY MAG

BURO RUSSIA

TELEGRAFI.COM

THE LUXONOMIST

14



PRICING

Please write to us or visit: www.escapenomade.com

LIFESPAN & WARRANTY

Our first tents were set up in Bali 12 years ago. They are designed to last 20 years or more. Fabrics have a 10-year limited warranty.

SHIPPING, ASSEMBLY & INSTALLATION

Our tents come in labelled components in sequenced boxes in a shipping container, along with a clear step-by-step self-installation video. With a nominal fee, our team helps on-site.

CUSTOM DESIGN

Please write to us or visit: www.escapenomade.com

OUR CLIENTS PREPARE:

The Land, MEP, Foundation

EVERY TENT INCLUDES:

Project Consultation Galvanized Steel Frame Modular Roof Wall Panels Pole Covers: Bamboo

Step-by-step Self-installation Video

Cleaning & Maintenance kit

Scaffolding for Installation

ADD-ONS

Feasibility Study

On-site installation by Escape Nomade Team

Additional Tent features, such as roof variations, decorative canopies

Additional Building features, such as decks

Bathroom Extensions

Signature Furniture & Décor

ELECTRICITY & PLUMBING

Installed same as in any other building- AC, Fridge, Power-Sockets, Inlet pipes, Outlet pipes etc.

CLEANING & MAINTENANCE

Tents are maintained with regular cleaning just as in any other building. We provide you with a step-by-step instruction video, and all the tools and solvents required for the same.

SAFETY CONCERNS

Our roll-down panels have lockable zippers. The wooden doors have locks.

NOISE CONCERNS

Noise levels are experienced same or lower, than in any other home. Our metal structures are well-padded with multiple layers of fabric, so rain does not clammer against them.

WEATHER CONCERNS

Seasons are experienced similar to any other built structure. Electricals are added like in any home, so AC and fans can be used to negate heat. Roofs are designed for efficient ventilation and reduced temperatures. They have 2-layered insulation against the elements.



LUXURY TENTED VILLAS

designers | manufacturers | consultants



WWW.ESCAPENOMADE.COM

MARIA@ESCAPENOMADE.COM